

Building View





Entrance View



Front View



Living Area View





- 1. THESE DRAWINGS MUST BE CHECKED BY THE CUSTOMER OR CONTRACTOR PRIOR TO APPROVAL. ANY ERRORS OR OMISSIONS MUST BE REPORTED IN WRITING TO BAUHU PRIOR TO COMMENCEMENT OF CONSTRUCTION.
- 2. ARCHITECTURAL DRAWINGS SHOULD BE READ IN CONJUNCTION WITH STRUCTURAL DETAILING AND FABRICATION GENERAL ASSEMBLY DRAWINGS.
- 3. FOR CONSTRUCTION PURPOSES, USE ONLY THE LATEST APPROVED DRAWINGS LABELED 'ISSUED FOR CONSTRUCTION'.
- 4. DO NOT SCALE FROM THIS DRAWING.
- 5. THE COMPANY OPERATES USING METRIC DIMENSIONS AS THE PRINCIPAL DENOMINATION.
- 6. ALL CONCRETE WORKS ARE OUTSIDE OF THE SCOPE OF THE COMPANY. INFORMATION REGARDING SLAB DESIGN AND CONNECTIONS IN THESE DRAWINGS ARE INTENDED FOR GUIDENCE ONLY. FOUNDATION AND SLAB WORKS SHOULD BE DESIGNED AND APPROVED BY A LOCAL STRUCTURAL ENGINEER.

No.	Revision	Date

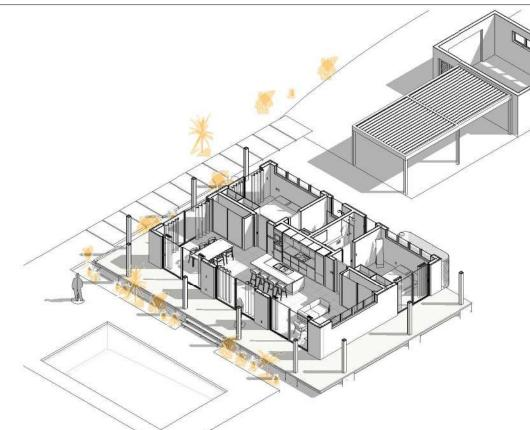
ISSUED FOR:

Issued for information Issued for client approval Issued for fabrication Issued for construction

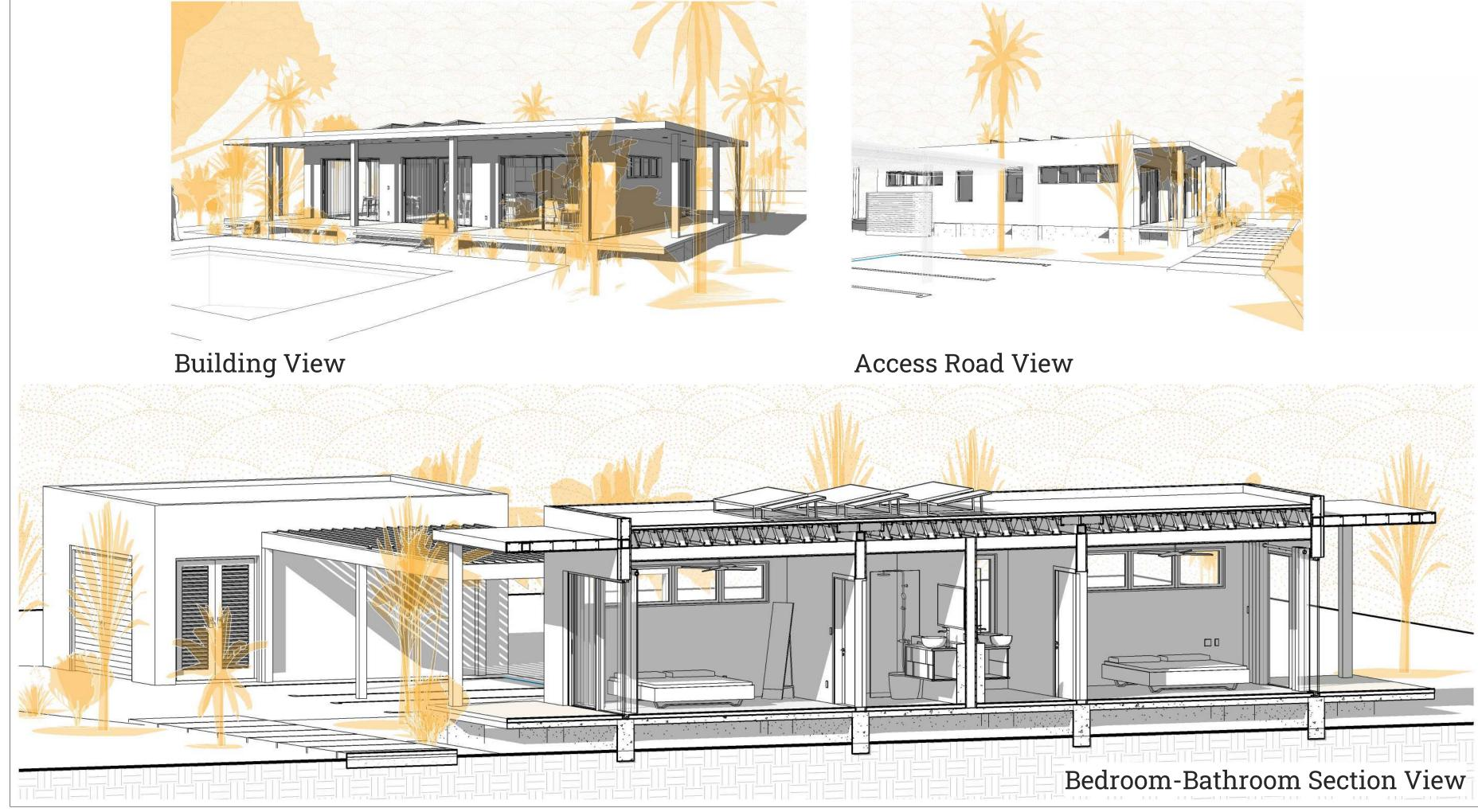
Sunset Cove

	Title Sheet
DRAWN BY:	
	Yonca A.C.
SCALE:	
DRAWING NO:	
	A101
DATE:	
	18/05/2023





Isometric Plan View





Kitchen View

MODULAR BUILDING

- 1. THESE DRAWINGS MUST BE CHECKED BY THE CUSTOMER OR CONTRACTOR PRIOR TO APPROVAL. ANY ERRORS OR OMISSIONS MUST BE REPORTED IN WRITING TO BAUHU PRIOR TO COMMENCEMENT OF CONSTRUCTION.
- 2. ARCHITECTURAL DRAWINGS SHOULD BE READ IN CONJUNCTION WITH STRUCTURAL DETAILING AND FABRICATION GENERAL ASSEMBLY DRAWINGS.
- 3. FOR CONSTRUCTION PURPOSES, USE ONLY THE LATEST APPROVED DRAWINGS LABELED 'ISSUED FOR CONSTRUCTION'.
- 4. DO NOT SCALE FROM THIS DRAWING.
- 5. THE COMPANY OPERATES USING METRIC DIMENSIONS AS THE PRINCIPAL DENOMINATION.
- 6. ALL CONCRETE WORKS ARE OUTSIDE OF THE SCOPE OF THE COMPANY. INFORMATION REGARDING SLAB DESIGN AND CONNECTIONS IN THESE DRAWINGS ARE INTENDED FOR GUIDENCE ONLY. FOUNDATION AND SLAB WORKS SHOULD BE DESIGNED AND APPROVED BY A LOCAL STRUCTURAL ENGINEER.

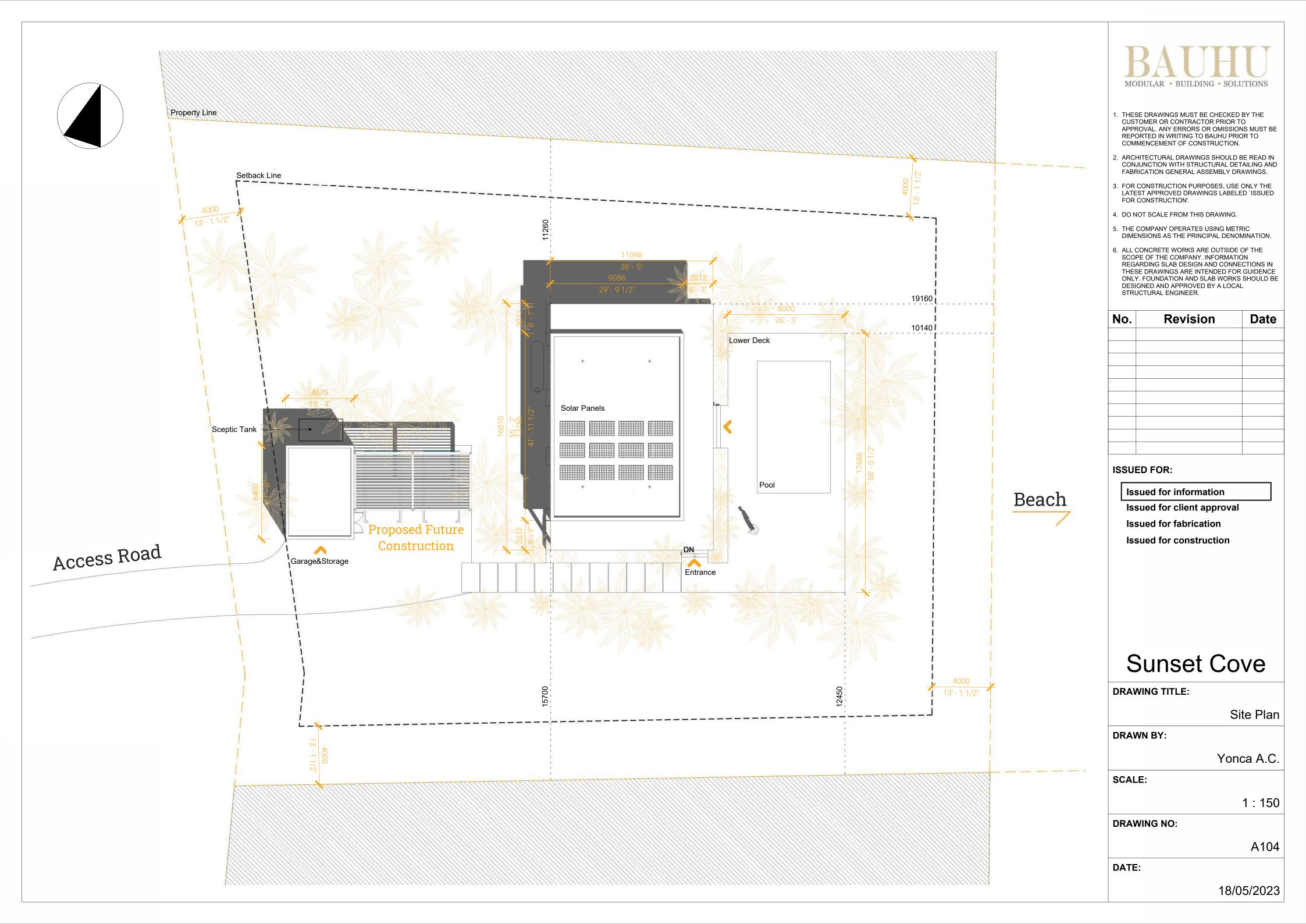
No.	Revision	Date

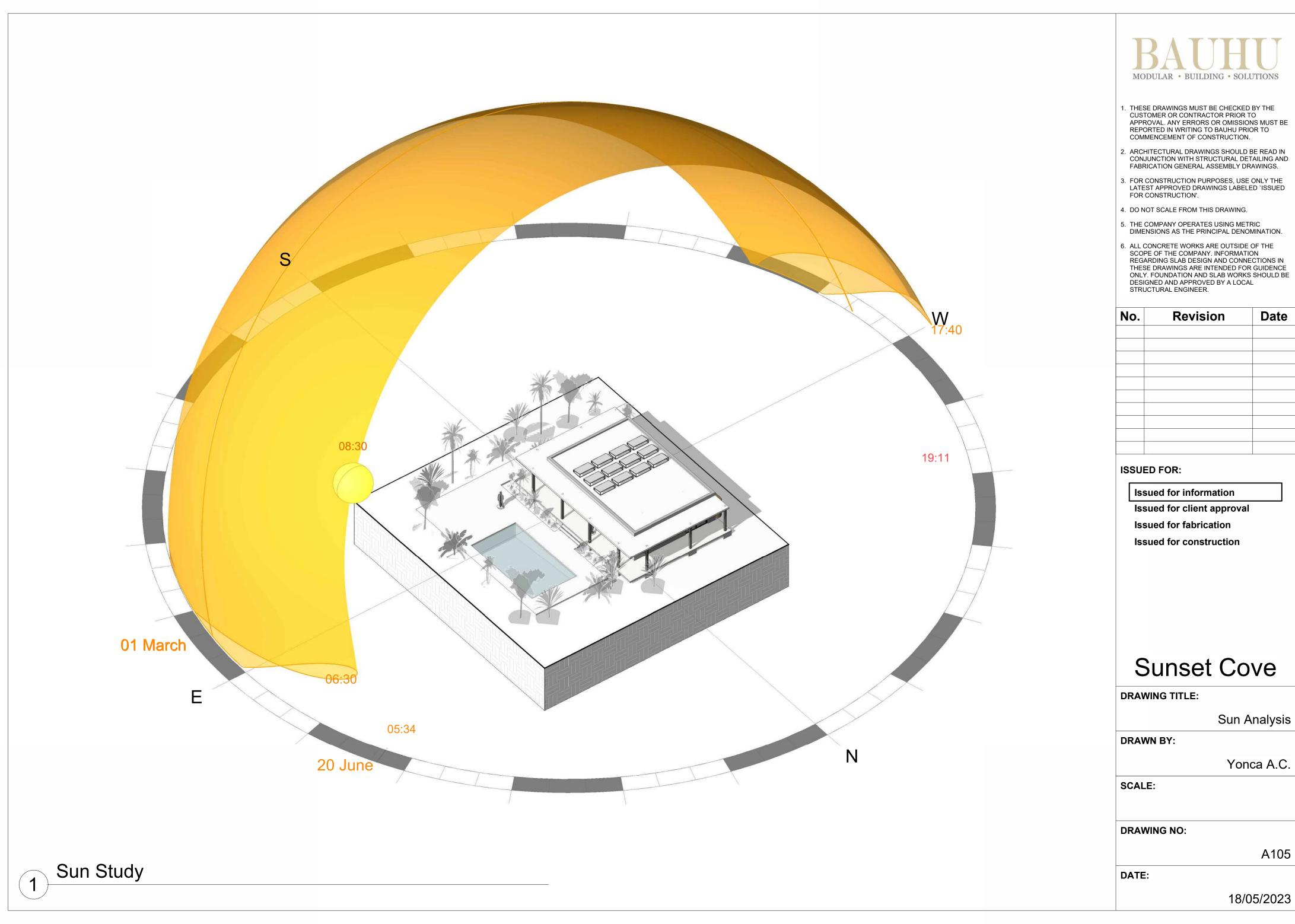
ISSUED FOR:

Issued for information Issued for client approval Issued for fabrication Issued for construction

Sunset Cove

	3D Views
DRAWN BY:	
	Yonca A.C.
SCALE:	
DRAWING NO:	
	A102
DATE:	
	18/05/2023



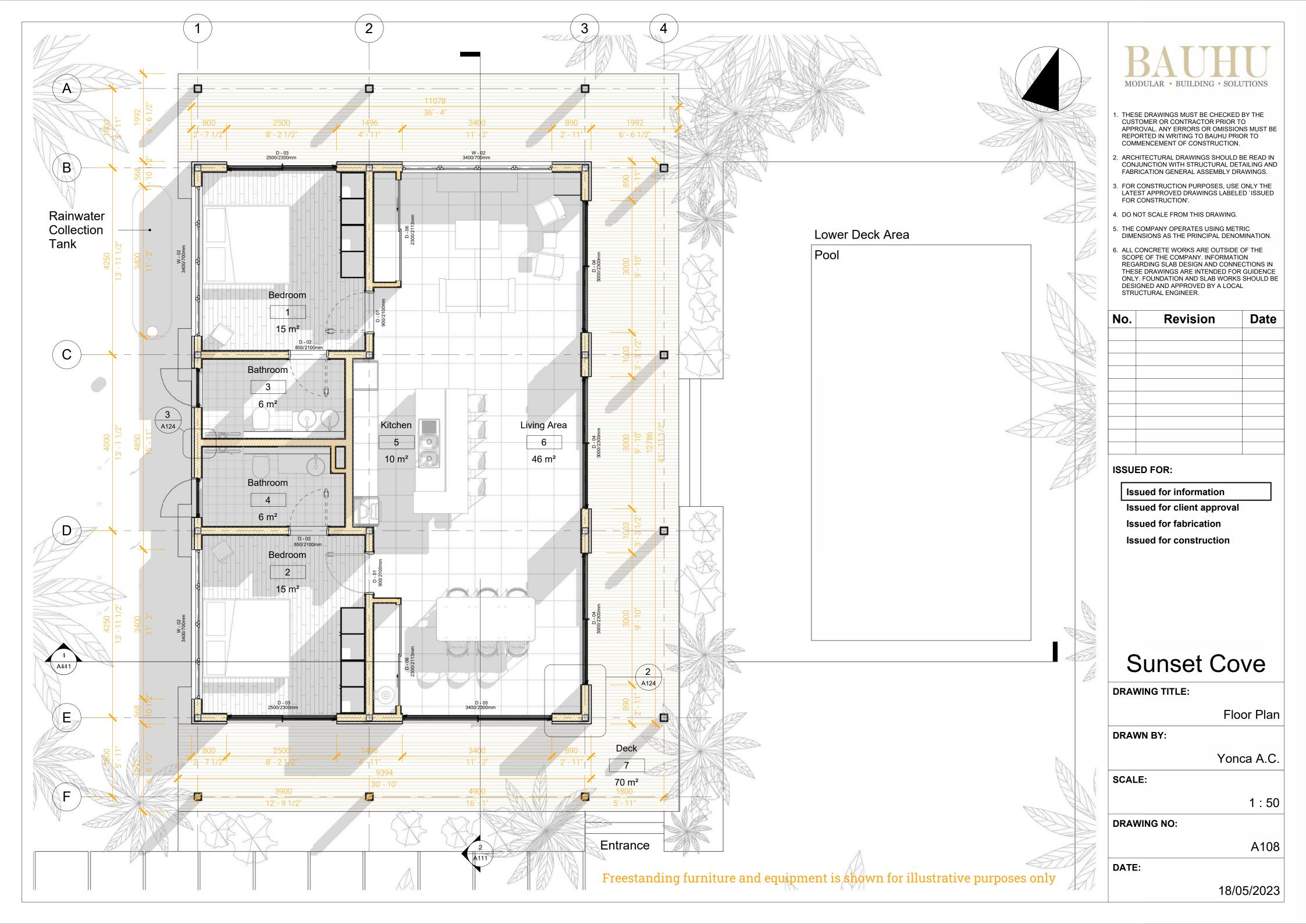


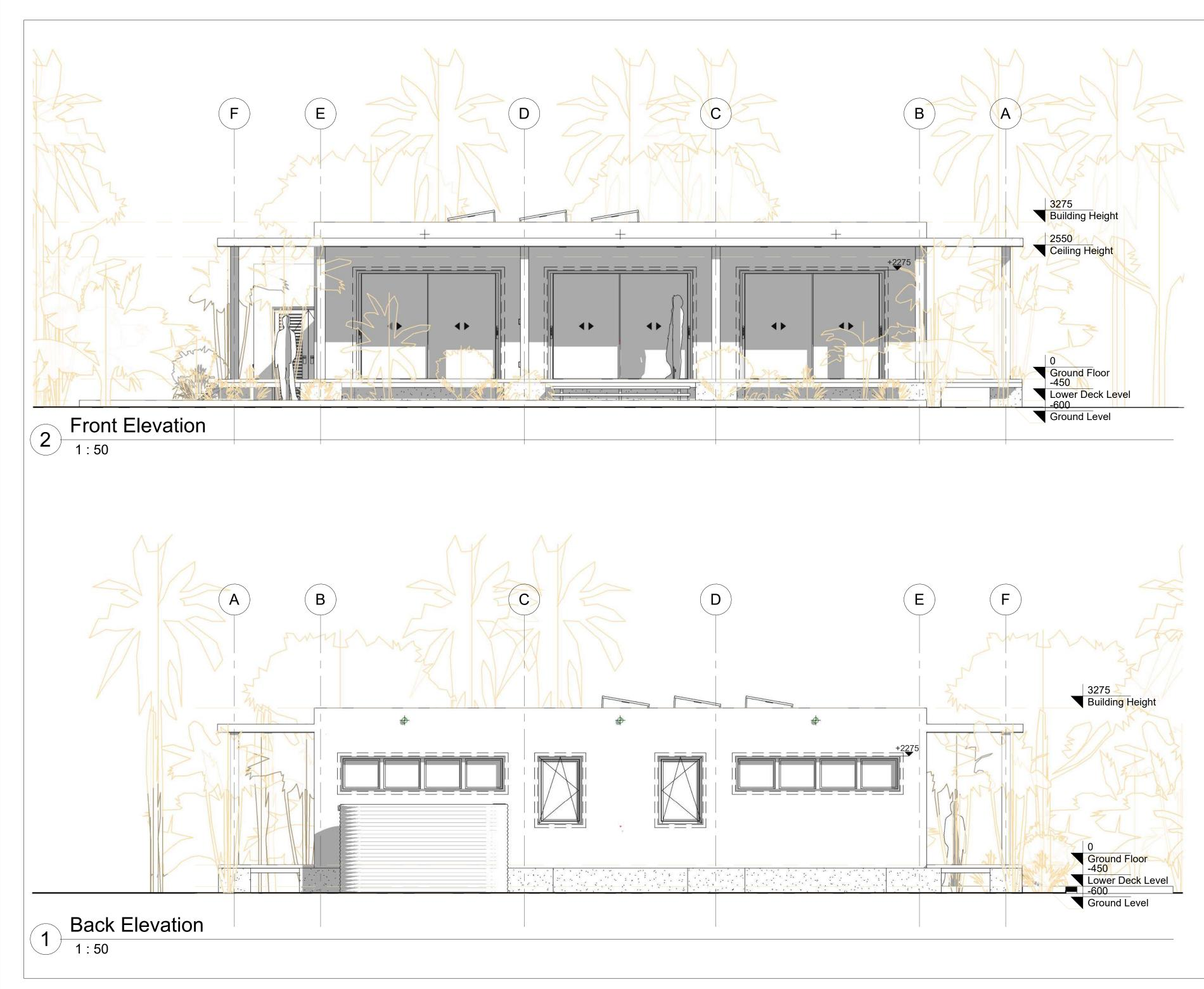
- DIMENSIONS AS THE PRINCIPAL DENOMINATION.

No.	Revision	Date

Yonca A.C.

A105







- 1. THESE DRAWINGS MUST BE CHECKED BY THE CUSTOMER OR CONTRACTOR PRIOR TO APPROVAL. ANY ERRORS OR OMISSIONS MUST BE REPORTED IN WRITING TO BAUHU PRIOR TO COMMENCEMENT OF CONSTRUCTION.
- 2. ARCHITECTURAL DRAWINGS SHOULD BE READ IN CONJUNCTION WITH STRUCTURAL DETAILING AND FABRICATION GENERAL ASSEMBLY DRAWINGS.
- 3. FOR CONSTRUCTION PURPOSES, USE ONLY THE LATEST APPROVED DRAWINGS LABELED 'ISSUED FOR CONSTRUCTION'.
- 4. DO NOT SCALE FROM THIS DRAWING.
- 5. THE COMPANY OPERATES USING METRIC DIMENSIONS AS THE PRINCIPAL DENOMINATION.
- 6. ALL CONCRETE WORKS ARE OUTSIDE OF THE SCOPE OF THE COMPANY. INFORMATION REGARDING SLAB DESIGN AND CONNECTIONS IN THESE DRAWINGS ARE INTENDED FOR GUIDENCE ONLY. FOUNDATION AND SLAB WORKS SHOULD BE DESIGNED AND APPROVED BY A LOCAL STRUCTURAL ENGINEER.

No.	Revision	Date

ISSUED FOR:

Issued for information Issued for client approval Issued for fabrication Issued for construction

Sunset Cove

	Elevations
DRAWN BY:	
	Yonca A.C.
SCALE:	
	1 : 50
DRAWING NO:	
	A109
DATE:	
	18/05/2023



MODULAR • BUILDING • SOLUTIONS

- 1. THESE DRAWINGS MUST BE CHECKED BY THE CUSTOMER OR CONTRACTOR PRIOR TO APPROVAL. ANY ERRORS OR OMISSIONS MUST BE REPORTED IN WRITING TO BAUHU PRIOR TO COMMENCEMENT OF CONSTRUCTION.
- 2. ARCHITECTURAL DRAWINGS SHOULD BE READ IN CONJUNCTION WITH STRUCTURAL DETAILING AND FABRICATION GENERAL ASSEMBLY DRAWINGS.
- 3. FOR CONSTRUCTION PURPOSES, USE ONLY THE LATEST APPROVED DRAWINGS LABELED 'ISSUED FOR CONSTRUCTION'.
- 4. DO NOT SCALE FROM THIS DRAWING.
- 5. THE COMPANY OPERATES USING METRIC DIMENSIONS AS THE PRINCIPAL DENOMINATION.
- 6. ALL CONCRETE WORKS ARE OUTSIDE OF THE SCOPE OF THE COMPANY. INFORMATION REGARDING SLAB DESIGN AND CONNECTIONS IN THESE DRAWINGS ARE INTENDED FOR GUIDENCE ONLY. FOUNDATION AND SLAB WORKS SHOULD BE DESIGNED AND APPROVED BY A LOCAL STRUCTURAL ENGINEER.

No.	Revision	Date

Issued for information Issued for client approval Issued for fabrication Issued for construction

Sunset Cove

	Elevations
RAWN BY:	
	Yonca A.C.
CALE:	
	1 : 50
RAWING NO:	
	A110
ATE:	
	18/05/2023

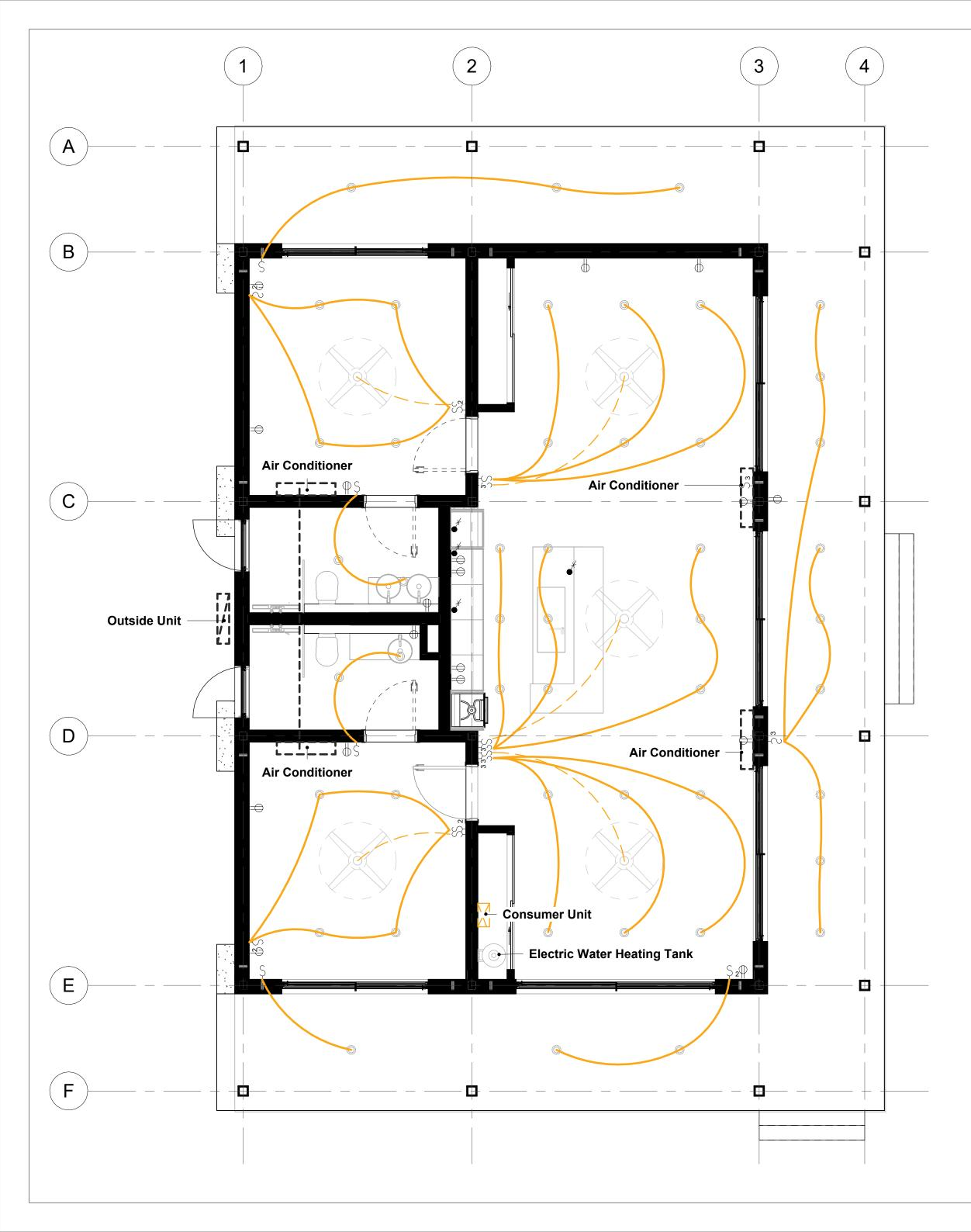


- APPROVAL. ANY ERRORS OR OMISSIONS MUST BE

- DIMENSIONS AS THE PRINCIPAL DENOMINATION.
- 6. ALL CONCRETE WORKS ARE OUTSIDE OF THE SCOPE OF THE COMPANY. INFORMATION REGARDING SLAB DESIGN AND CONNECTIONS IN THESE DRAWINGS ARE INTENDED FOR GUIDENCE ONLY. FOUNDATION AND SLAB WORKS SHOULD BE DESIGNED AND ADDROVED BY A LOCAL

No.	Revision	Date

	Sections
RAW	BY:
	Yonca A.C.
CALE	
	1 : 50
RAWI	NG NO:
	A111
ATE:	
	18/05/2023



φ	Outlet Duplex
Ş	Single Switch
Ş 2	Double Switch
Ş ₃	Three Way Switch
•*	Outlet Fixed Kitchen Equipment

Note:

Due to incompatibility between European and US electrical supply frequency electrical items and appliances are excluded. Electrical plan is provided as a guide for contractor information only.

Air conditioning optional.



- 1. THESE DRAWINGS MUST BE CHECKED BY THE CUSTOMER OR CONTRACTOR PRIOR TO APPROVAL. ANY ERRORS OR OMISSIONS MUST BE REPORTED IN WRITING TO BAUHU PRIOR TO COMMENCEMENT OF CONSTRUCTION.
- 2. ARCHITECTURAL DRAWINGS SHOULD BE READ IN CONJUNCTION WITH STRUCTURAL DETAILING AND FABRICATION GENERAL ASSEMBLY DRAWINGS.
- 3. FOR CONSTRUCTION PURPOSES, USE ONLY THE LATEST APPROVED DRAWINGS LABELED 'ISSUED FOR CONSTRUCTION'.
- 4. DO NOT SCALE FROM THIS DRAWING.
- 5. THE COMPANY OPERATES USING METRIC DIMENSIONS AS THE PRINCIPAL DENOMINATION.
- 6. ALL CONCRETE WORKS ARE OUTSIDE OF THE SCOPE OF THE COMPANY. INFORMATION REGARDING SLAB DESIGN AND CONNECTIONS IN THESE DRAWINGS ARE INTENDED FOR GUIDENCE ONLY. FOUNDATION AND SLAB WORKS SHOULD BE DESIGNED AND APPROVED BY A LOCAL STRUCTURAL ENGINEER.

Revision	Date
	Revision

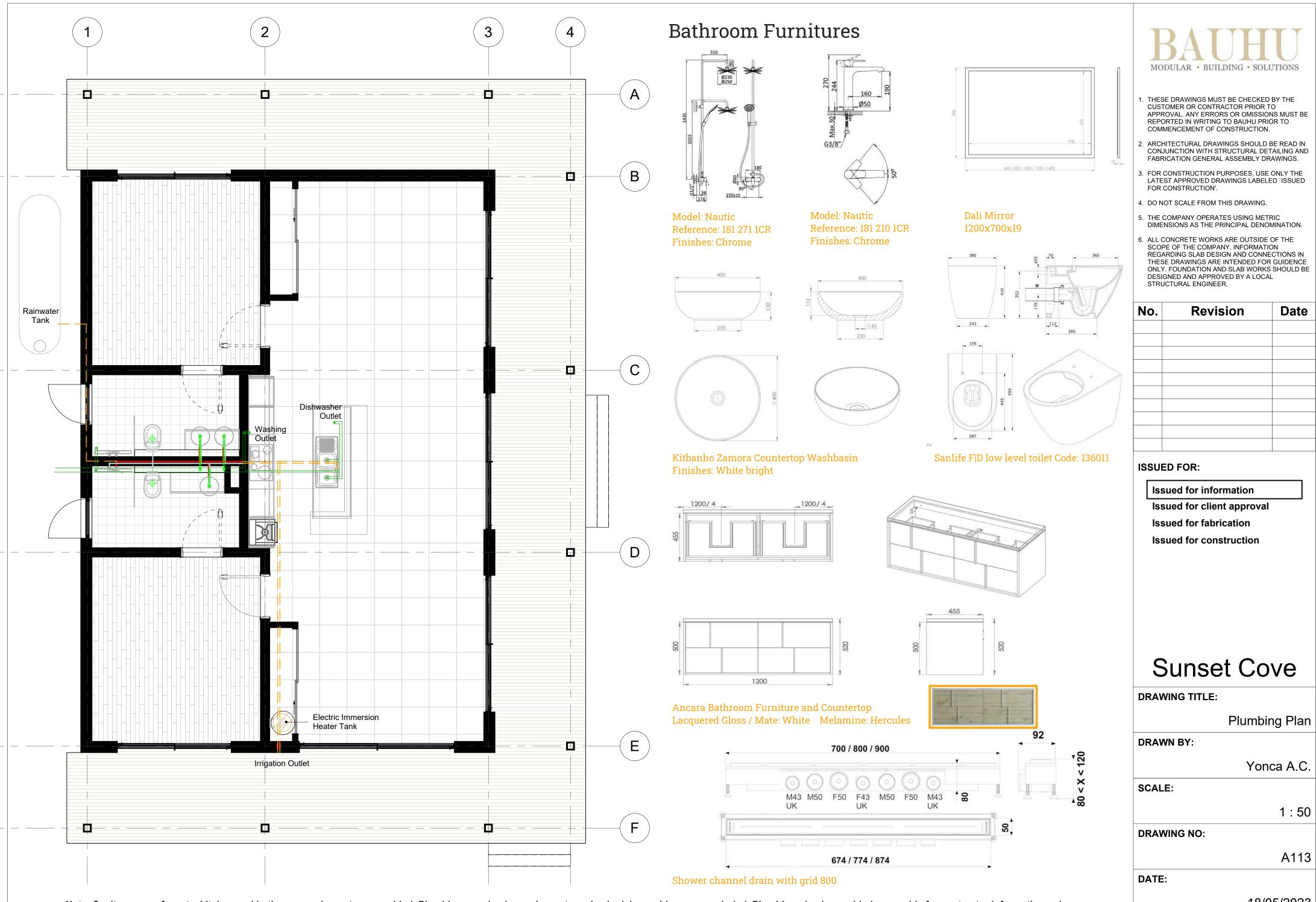
ISSUED FOR:

Issued for information

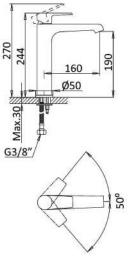
Issued for client approval Issued for fabrication Issued for construction

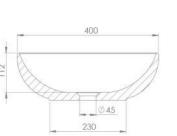
Sunset Cove

	Electrical Plan
DRAWN BY:	
	Yonca A.C.
SCALE:	
	1 : 50
DRAWING NO:	
	A112
DATE:	
	18/05/2023



Note: Sanitary ware, faucets, kitchen and bathroom equipment are provided. Plumbing supply pipework, waste and sub-slab roughings are excluded. Plumbing plan is provided as a guide for contractor information only.









No.	Revision	Date

Room Schedule

No.	Name	Perimeter	Area
Interior			
1	Bedroom	15492	15 m²
2	Bedroom	15492	15 m²
3	Bathroom	10070	6 m²
4	Bathroom	10070	6 m²
5	Kitchen	12794	10 m²
6	Living Area	38268	46 m²
Exterio	r		
7 Grand t	Deck otal	78786	70 m² 168 m²

Wall Schedule

Туре	Height	Length	Area
External BAU 245 Wall Column Wrap	3345 2775	42768 6500	93 m² 18 m²
Internal			
BAU 70 Wall	2775	7688	10 m²
BAU 200 Wall	2845	23924	57 m²
Concealed Cistern Wall	1000	4435	4 m²
Kitchen Top Part Wall	535	4000	2 m²
Grand total		89315	184 m²

<u>Ceiling Schedule</u>

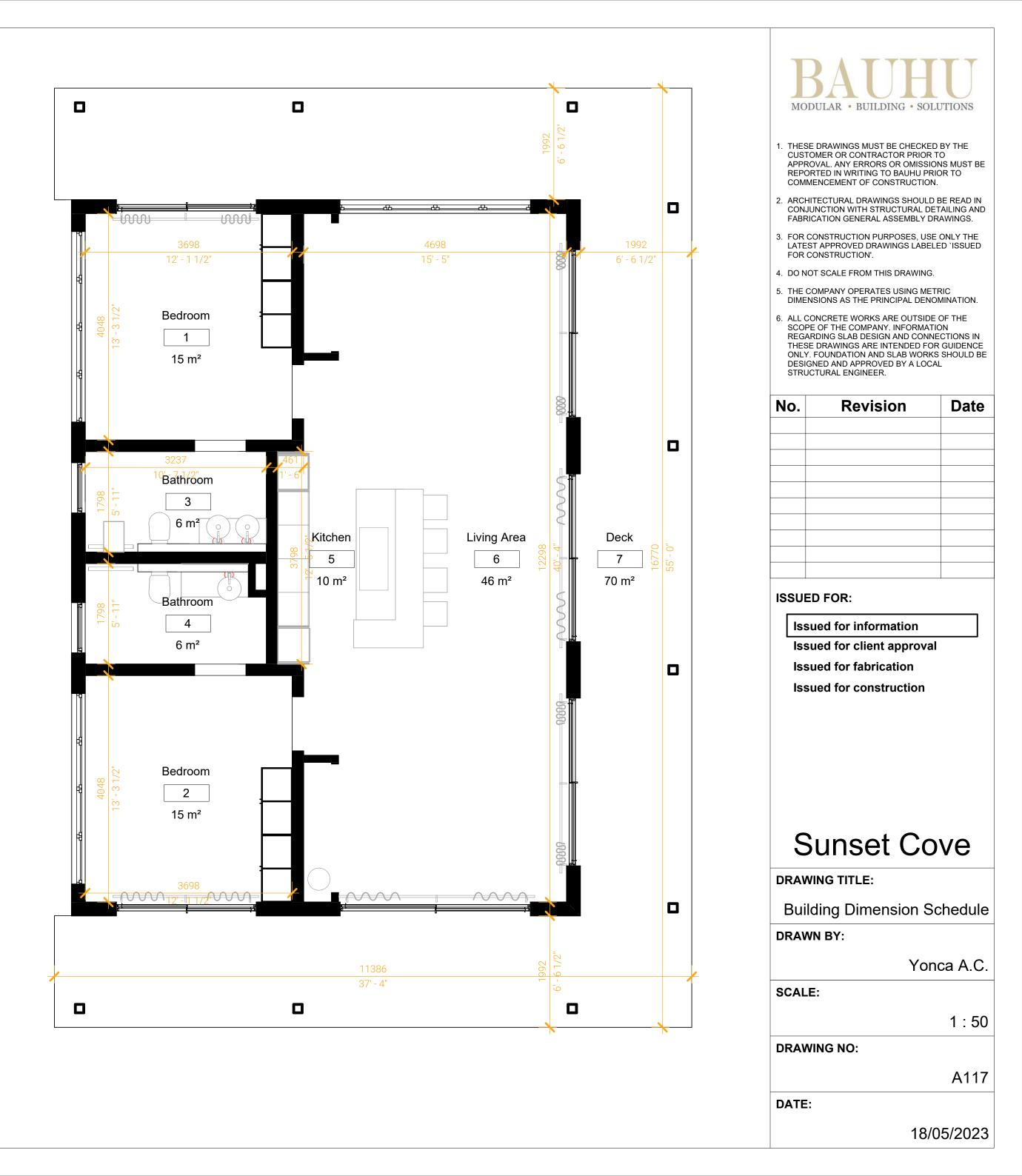
	Туре	Perimeter	LenghtxWidth	Area
External Deck Cei	ling	73988		70 m²
Interior				
Suspende	ed Ceiling Bathroom 01	10070	1798x3237	6 m²
Suspende	ed Ceiling Living Area	33992	4698x12298	57 m²
Suspende	ed Ceiling Bedroom 01	15492	4048x3698	15 m²
Suspende	ed Ceiling Bedroom 02	15492	4048x3698	15 m²
Suspende	ed Ceiling Bathroom 02	10070	1798x3237	6 m²
Grand tot	al			169 m²

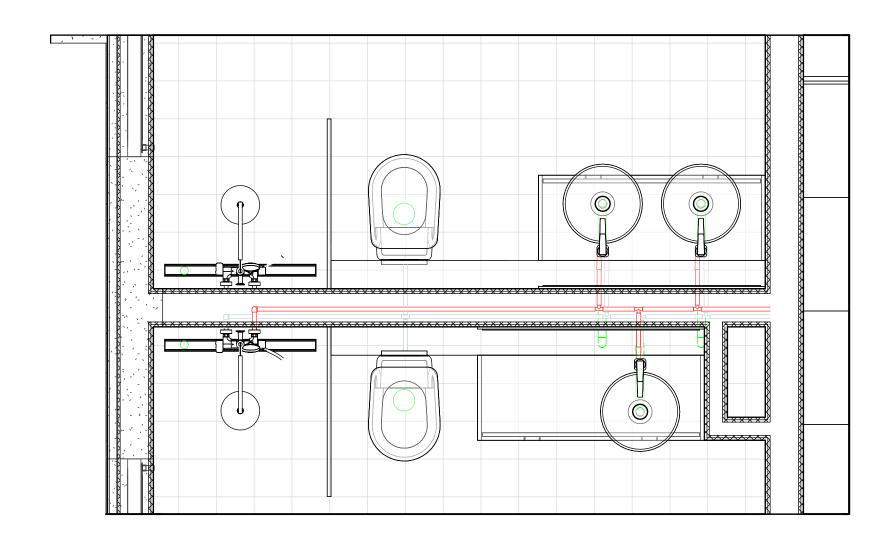
Roof Schedule

Туре	
Flat Roof	
Pergola Roof	

106 m² 71 m²

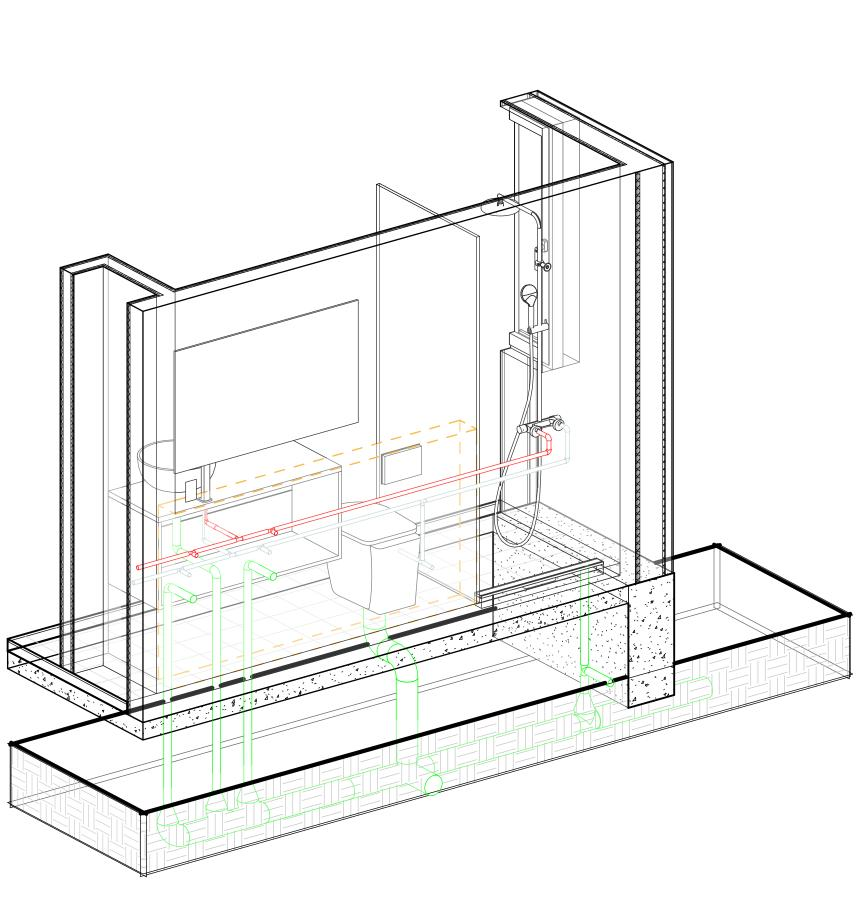
Area





Bathroom Plan

1





Bathroom Plumbing 3D



- 1. THESE DRAWINGS MUST BE CHECKED BY THE CUSTOMER OR CONTRACTOR PRIOR TO APPROVAL. ANY ERRORS OR OMISSIONS MUST BE REPORTED IN WRITING TO BAUHU PRIOR TO COMMENCEMENT OF CONSTRUCTION.
- 2. ARCHITECTURAL DRAWINGS SHOULD BE READ IN CONJUNCTION WITH STRUCTURAL DETAILING AND FABRICATION GENERAL ASSEMBLY DRAWINGS.
- 3. FOR CONSTRUCTION PURPOSES, USE ONLY THE LATEST APPROVED DRAWINGS LABELED `ISSUED FOR CONSTRUCTION'.
- 4. DO NOT SCALE FROM THIS DRAWING.
- 5. THE COMPANY OPERATES USING METRIC DIMENSIONS AS THE PRINCIPAL DENOMINATION.
- 6. ALL CONCRETE WORKS ARE OUTSIDE OF THE SCOPE OF THE COMPANY. INFORMATION REGARDING SLAB DESIGN AND CONNECTIONS IN THESE DRAWINGS ARE INTENDED FOR GUIDENCE ONLY. FOUNDATION AND SLAB WORKS SHOULD BE DESIGNED AND APPROVED BY A LOCAL STRUCTURAL ENGINEER.

No.	Revision	Date	

ISSUED FOR:

Issued for information Issued for client approval Issued for fabrication Issued for construction

Sunset Cove

DRAWING TITLE:

	Plumbing 3D
DRAWN BY:	
	Yonca A.C.
SCALE:	
DRAWING NO:	
	A126

DATE:

Finishes Schedule

Ceiling Finish No. Name **Floor Finish** Interior CIN Pure White #D787 Domino Nordic Brown Bedroom 1 CIN Pure White #D787 Domino Nordic Brown 2 Bedroom Bathroom CIN Pure White #D787 Domino Kasbah Cotto KA88 (grout col. canvas) 3 CIN Pure White #D787 Domino Kasbah Cotto KA88 (grout col. canvas) Bathroom 4 Domino Kasbah Cotto KA82 (grout col. canvas) Kitchen CIN Pure White #D787 5 Domino Kasbah Cotto KA82 (grout col. canvas) Living Area CIN Pure White #D787 6 Exterior 7 CIN Pure White #D787 Deck Prodeck Wengué DK49

Wall Finish


CIN Corinthian Beige #E835 CIN Corinthian Beige #E835 PURA Decor Step Beige PR23R and Halma Cinza HM15R (grout col. ivory) PURA Decor Step Beige PR23R and Halma Cinza HM15R (grout col. ivory) Domino Mosaico Kasbah Cotto EKA86 (grout col. canvas) Halma Cinza HM15R (grout col. ivory)

ITS White 82 - 20001 (Exterior Wall)

П Bedroom 1 15 m² Ó Bathroom 3 Living Area 6 m² Kitchen 6 5 Bathroom 46 m² 10 m² 4 6 m² σ Bedroom 2 15 m² D, Deck 70 m²

CERAMIC

Mosaico Kasbah



Kasbah Cotto



Halma Cinza



Pura Decor Step Beige



Room Legend



Bedroom

Deck

Kitchen



PARQUET

Nordic

Prodeck



CIN Pure White

Exterior Wall Colour

- MODULAR BUILDING SOLUTIONS
- . THESE DRAWINGS MUST BE CHECKED BY THE CUSTOMER OR CONTRACTOR PRIOR TO APPROVAL. ANY ERRORS OR OMISSIONS MUST BE REPORTED IN WRITING TO BAUHU PRIOR TO COMMENCEMENT OF CONSTRUCTION.
- 2. ARCHITECTURAL DRAWINGS SHOULD BE READ IN CONJUNCTION WITH STRUCTURAL DETAILING AND FABRICATION GENERAL ASSEMBLY DRAWINGS.
- 3. FOR CONSTRUCTION PURPOSES, USE ONLY THE LATEST APPROVED DRAWINGS LABELED `ISSUED FOR CONSTRUCTION'.
- 4. DO NOT SCALE FROM THIS DRAWING.
- 5. THE COMPANY OPERATES USING METRIC DIMENSIONS AS THE PRINCIPAL DENOMINATION.
- 6. ALL CONCRETE WORKS ARE OUTSIDE OF THE SCOPE OF THE COMPANY. INFORMATION REGARDING SLAB DESIGN AND CONNECTIONS IN THESE DRAWINGS ARE INTENDED FOR GUIDENCE ONLY. FOUNDATION AND SLAB WORKS SHOULD BE DESIGNED AND ADDROVED BY ALLOCAL DESIGNED AND APPROVED BY A LOCAL STRUCTURAL ENGINEER.

No.	Revision	Date

ISSUED FOR:

Issued for information Issued for client approval Issued for fabrication Issued for construction

Sunset Cove

DRAWING TITLE:

Schedules and Legends

DRAWN BY:

Yonca A.C.

SCALE:

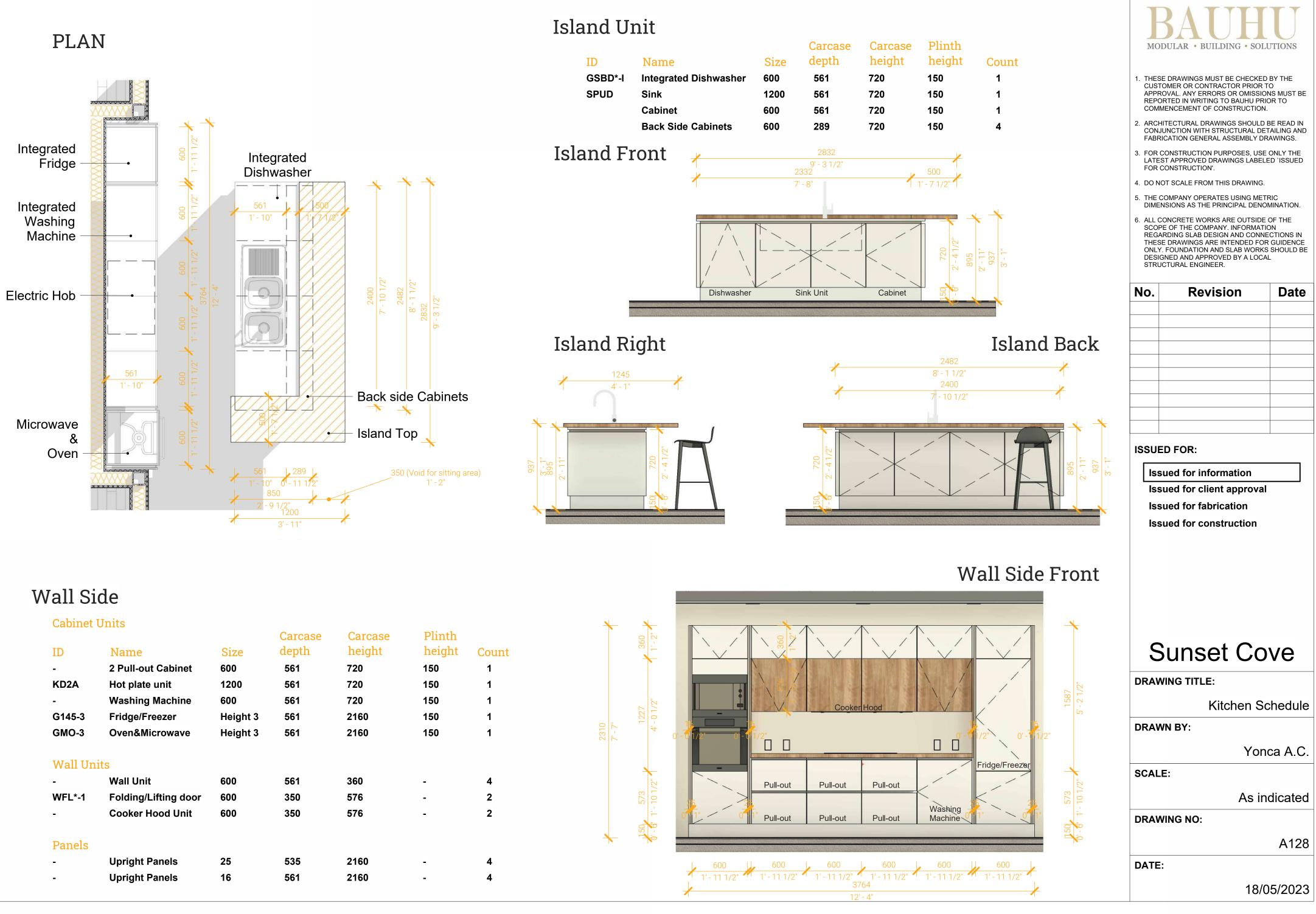
As indicated

DRAWING NO:

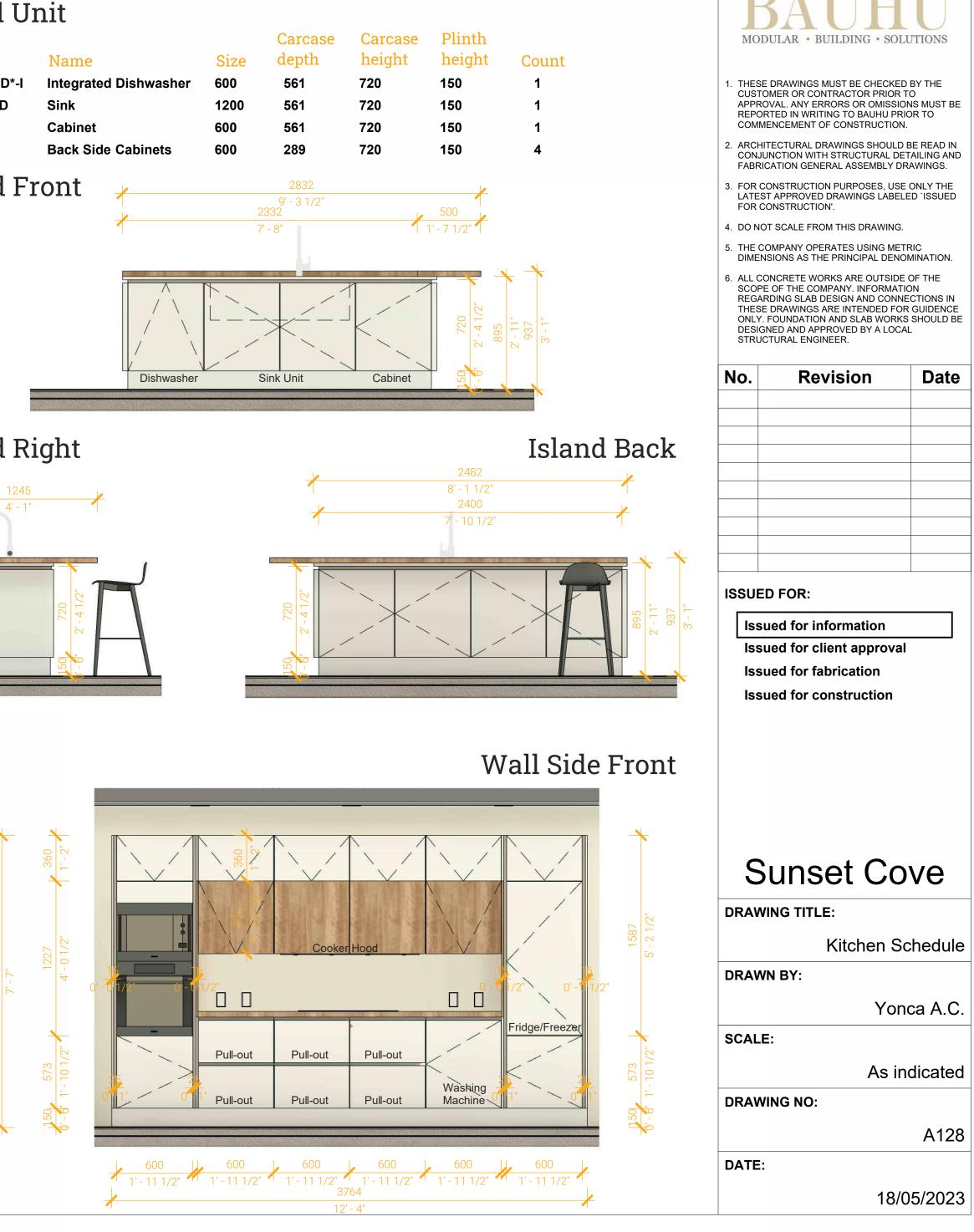
A127

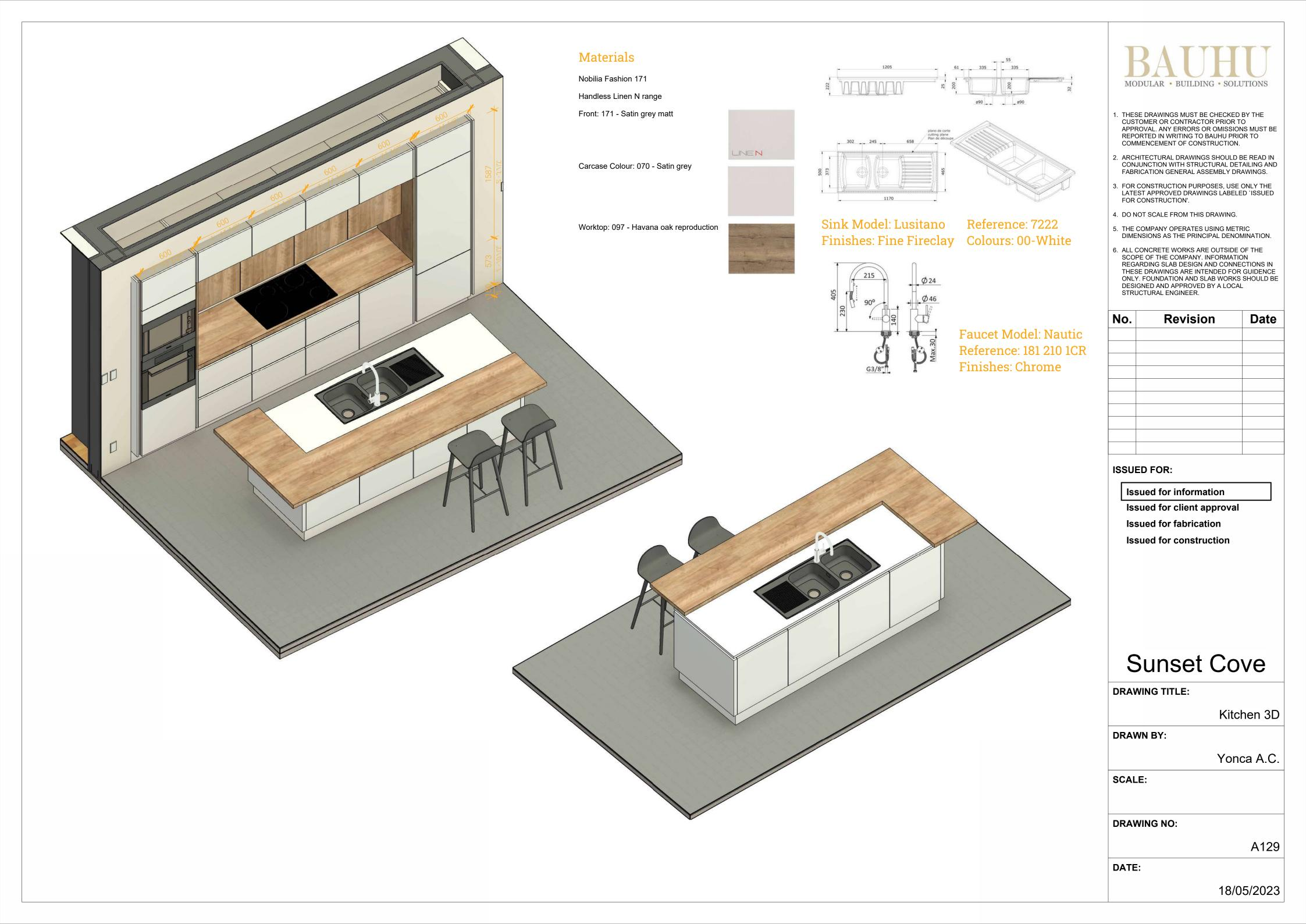
DATE:





			Carcase	Carcase	Plinth	
ID	Name	Size	depth	height	height	Count
-	2 Pull-out Cabinet	600	561	720	150	1
KD2A	Hot plate unit	1200	561	720	150	1
-	Washing Machine	600	561	720	150	1
G145-3	Fridge/Freezer	Height 3	561	2160	150	1
GMO-3	Oven&Microwave	Height 3	561	2160	150	1
Wall Un	its					
-	Wall Unit	600	561	360	-	4
WFL*-1	Folding/Lifting door	600	350	576	-	2
-	Cooker Hood Unit	600	350	576	-	2
Panels						
-	Upright Panels	25	535	2160	-	4
-	Upright Panels	16	561	2160	-	4





















- 1. THESE DRAWINGS MUST BE CHECKED BY THE CUSTOMER OR CONTRACTOR PRIOR TO APPROVAL. ANY ERRORS OR OMISSIONS MUST BE REPORTED IN WRITING TO BAUHU PRIOR TO COMMENCEMENT OF CONSTRUCTION.
- 2. ARCHITECTURAL DRAWINGS SHOULD BE READ IN CONJUNCTION WITH STRUCTURAL DETAILING AND FABRICATION GENERAL ASSEMBLY DRAWINGS.
- 3. FOR CONSTRUCTION PURPOSES, USE ONLY THE LATEST APPROVED DRAWINGS LABELED `ISSUED FOR CONSTRUCTION'.
- 4. DO NOT SCALE FROM THIS DRAWING.
- 5. THE COMPANY OPERATES USING METRIC DIMENSIONS AS THE PRINCIPAL DENOMINATION.
- 6. ALL CONCRETE WORKS ARE OUTSIDE OF THE SCOPE OF THE COMPANY. INFORMATION REGARDING SLAB DESIGN AND CONNECTIONS IN THESE DRAWINGS ARE INTENDED FOR GUIDENCE ONLY. FOUNDATION AND SLAB WORKS SHOULD BE DESIGNED AND APPROVED BY A LOCAL STRUCTURAL ENGINEER.

No.	No. Revision	

ISSUED FOR:

Issued for information Issued for client approval Issued for fabrication Issued for construction

Sunset Cove

DRAWING TITLE:

V	İsι	1a	C
V	ιsι	1 CI	J.J.

DRAWN BY:

Yonca A.C.

SCALE:

DRAWING NO:

A130

DATE: